NOTES:

Planning Division Notes:

Must screen trailers from all public right of ways, preferably 1. in the form of potted plants.

No loitering signs must be posted and trailers must be fully 2. staffed during all operating hours.

Must remove any graffiti within twenty-four (24) hours. 3.

STORM WATER MANAGEMENT / POLLUTION PREVENTION / NPDES:

Project shall have a minimum of four (4) trash cans onsite; two (2) for general trash and two (2) for non-CRV recyclables. Trash cans shall have lids to limit discharge.

Two wet bins shall be provided for dumping of liquids from containers. The wet bins shall be dumped in the sanitary sewer daily.

Project shall have a spill kit onsite.

Project shall use dry clean-up methods and/or a mop and bucket for daily cleanup. Disposal of mop water shall be to sanitary sewer.

The project shall power wash the site twice a month; BMPs shall be deployed to capture water used in the power washing activity.

Project is responsible for ensuring that pollutants from the site do not enter the storm drain system. City Municipal Code 14.08 defines "Pollutant" as:

Fire:

Obtain one (1) fire extinguisher with a 2A-10BC rating per site.

Plant Screening Notes:

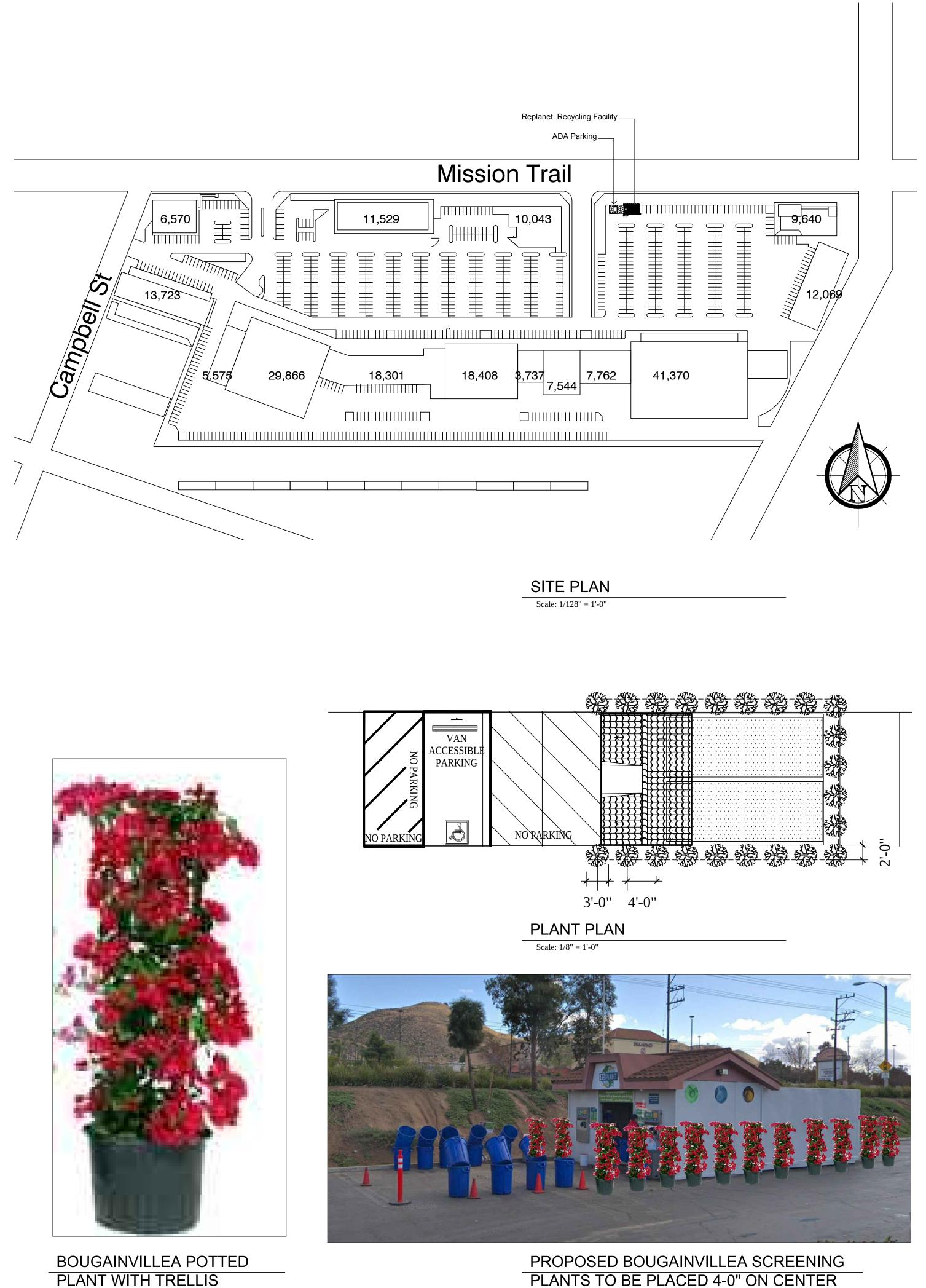
There shall be a screening of plants that surround the kiosk and roll off containers from pedestrian views.

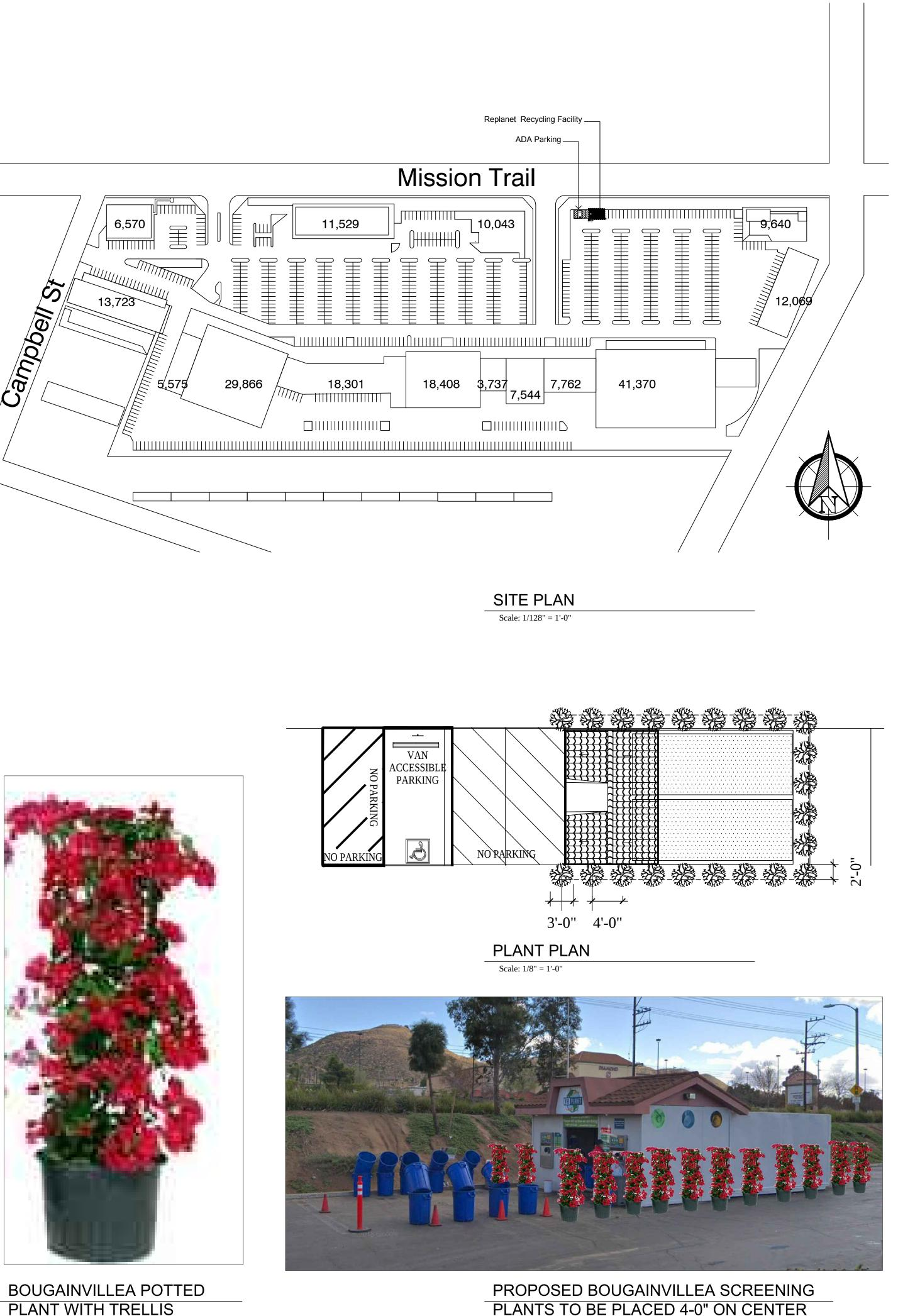
Plant screening seemed the most appropriate in the form of bougainvillea plants which would be potted and of which each pot would contain a trellis for the plants to grow upwards upon.

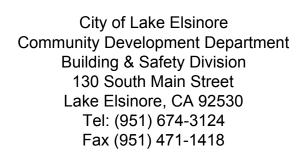
Plants to be placed 4'-0" on center

Note:

The colors of the roll-off bins will match (as closely as possible) to the rePlanet kiosks.







CITY JURISDICTION

ASSESSOR'S ID NO: ADDRESS:	<u>365280019-0</u> <u>32281 MISSION TRAIL</u> LAKE ELSINORE, CA 92530
PROPERTY TYPE:	COMMERCIAL
LEGAL DISCRIPTION:	LOT 1 PM 140/041 PM21962
Jurisdiction:	LAKE ELSINORE
Sphere of Influence:	LAKE ELSINORE
Area Information Recorded Size	4.09 ACRES
Unit Structure Size	<u>496 sq ft</u>

PARKING CALCULATIONS

STATER BROS

<u>41,370 Sq Ft</u>

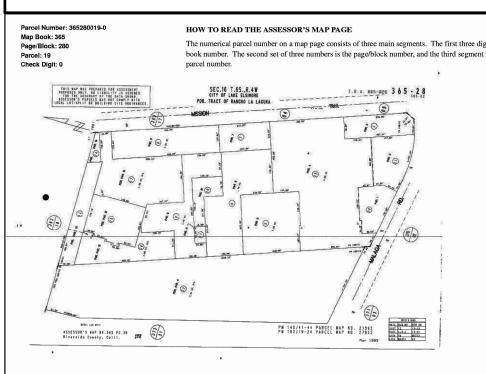
TOTAL SQ FT OF ALL STRUCTURES

196,137 SQ FT 1 SPACE PER 250 SQ FT FLOOR AREA

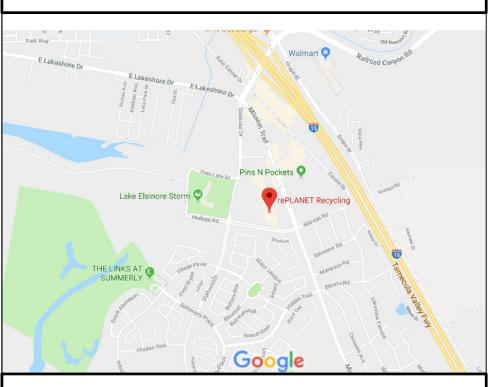
REQUIRED PARKING: 784 PROVIDED PARKING: 1,014 OCCUPIED PARKING: 8

REMAINING PARKING: 222

PARKING CALCULATIONS



ASSESOR MAP



VICINITY MAP

SATELLITE IMAGE

